





Investigation of semiconductior qutantum nanostructures and plasmonic structures for photovoltaic applications

Ph.D Student: Zbigniew Starowicz Supervisor: Pd. D, D. Sc Marek Lipiński

Interdisciplinary Ph.D. Studies in Materials Engineering with English as the language of instruction Institute of Metallurgy and Materials Science of Polish Academy of Science www.imim-phd.edu.pl Project is co-financed by European Union within European Social Fund



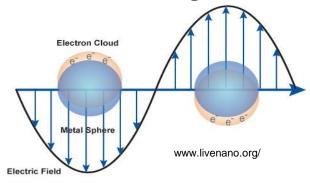




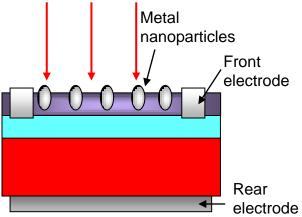
General concept

- Surface palsmon resonance localized in metal nanoparticles (NPs) is a new phenomenon providing efficient light scattering and trapping which results in reduction of cell optical losses.
- Application of these materials is a new approach in the field of photovoltaics.

Nano particle electron cloud interaction with electric field of light



Idea of antireflection coating improved by NPs







This field divided in to three subtasks:

- 1) Development of nanoparticles deposition methods,
- 2) Structure parameter optimization using computer simulation,
- 3) Preparation of optimal layer and application of the cell.

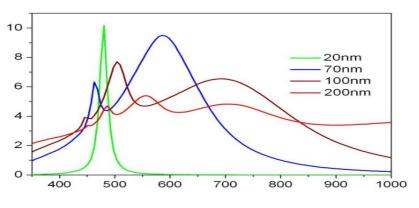
Since we wanted to avoid high temperatures and reduce costs we proposed alternative methods based on colloidal solutions INSTITUTE OF METALLURGY AND MATERIAL SCIENCE POLISH ACADEMY OF SCIENCES



Theoretical and simulation studies on plasmonic particles

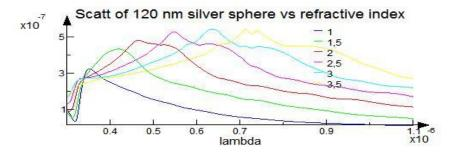
• Simple scattering and absorption cross section done by open software – Nanoshpere Optics Lab.

HUMAN CAPITAL



Normalized C_{scat} of Ag particles vs. Wavelength

- These results allowed to assess surface coverage range to 10 -20 %. On that basis was created division into mostly absorbing small (<50nm) particles and mostly scattering larger particles.
- Further simulation were performed using trial version of FDTD Solution software.
- Red shift of plasmon resonance pick position with increasing background refractive index



- Significance of this last result increase when particles are placed on the cell where destructive interference decreases absorbed power for wavelength shorter than LSPR – Fano Effect.
- Then increase of transmission to silicon were studied for different diameter of silver sphere with and without TiO_x anti reflection coating(ARC).
- On that basis taking to account solar radiation spectrum silicon cell short circuit current density have been calculated

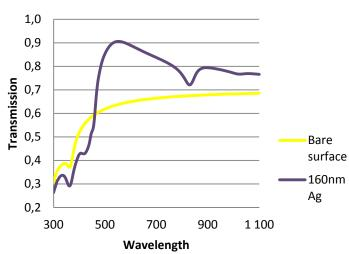






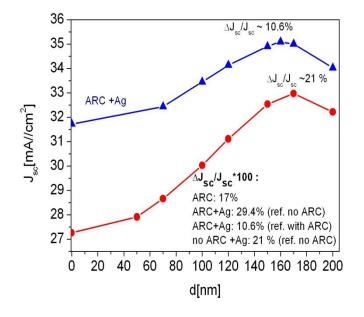
Short circuit current density versus silver particles diameter

Transmission to silicon substrate



Without ARC					
D [nm]	Jsc[mA/cm2]	ΔJsc/Jsc *100 [%]			
Bare surface	27.3	0			
50	27.9	2.4			
70	28.7	5.1			
100	30.0	10.2			
120	31.1	14.1			
150	32.5	19.4			
170	33.0	20.9			
200	32.2	18.2			

With ARC					
D [nm]	Jsc[mA/cm2]	Δ Jsc/Jsc*100[%]			
No particles	31.7	0			
70	32.4	2.3			
100	33.4	5.4			
120	34.1	7.6			
150	34.9	10.0			
160	35.1	10.6			
170	35.0	10.3			
200	34.0	7.3			



• Simulation revealed that mostly relevant diameter for silver particles is 160nm.







Experimental deposition methods:

- simple spin coating,
- multiple spin coating,
- solvent evaporation,
- dip coating (different immersion times)
- injection on spinning sample
- Ag nano particles in organic vehicle
- deposition assisted with Palladium nucleation
- last promising approach is connected with surface charges modifications.


<u>Investigation methods were: SEM, AFM, UV-VIS</u> <u>Spectroscopy, SPV, cells I – V curve</u> <u>measurements,</u>








Obtained microstructures






Dip coating – usage of this method provide more uniform distribution on larger area

Solvent evaporation – by this method for the first time high density of nano particles was found, but it was only localy connected with surfactants precipitation.

Injection on spinning sample – the highest obtained concentration - $3 \times 10^8 / \text{cm}^2$



Ag 70nm particles deposition on silicon solar cells

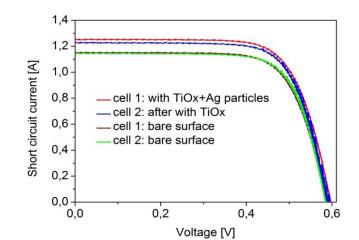
 Cell based on mono-Si with texture and ARC – electrical parameters downfall,

 Bare cell – observed up to 5,5 % of short circuit current improvement.


Cell number	I _{sc} [mA]	V _{oc} [mV]	FF [%]	E _{ff} [%]
1a	1040	558	74.7	9.8
1b	1093	560	74.4	10.3
1c	1097	560	75.8	10.6
1d	1075	558	74.7	10.1

 Bare cell covered with composite ARC provided ~35% increase of Isc instead of 30% for ARC without nanoparticles

Cell number	I _{sc} [mA]	V _{oc} [mV]	FF [%]	E <mark>ff</mark> [%]
Cell 1 – bare	928	578	73,3	8,93
$\frac{\text{Cell 1 with}}{\text{Ag} + \text{TiOx}}$	1253	599	71,3	12,09
Cell 2 - bare	940	576	73,9	9,09
Cell 2 with TiOx	1227	590	72	11,85









Conclusions

- Simulations indicated 160nm silver particles fo that application.
- Optimal coverage must be determined
- For bare cell few percent improvement of short circuit current was achieved.
- The highest obtained concentration is 3x 10⁸ /cm²
- Optimal and non-random way of NPs deposition need to be found.